ODSL 8

Optical laser distance sensors









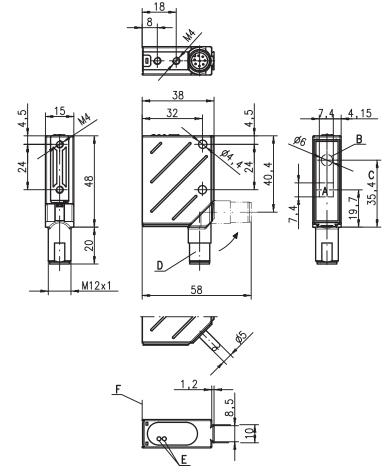
25 ... 45 mm





- Reflection-independent distance information
- Highly insensitive to extraneous light
- Digital RS 232 and RS 485 interface
- Measurement range and mode adjustable
- Teachable switching output
- M12 turning connector

Dimensioned drawing



- A Receiver
- **B** Transmitter
- C Optical axis
- D 90° turning connector
- E LED yellow, green
- F Reference edge for the measurement (cover glass)

((









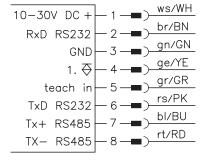


Accessories:

(available separately)

- Mounting systems
- Cable with M12 connector (K-D ...)
- Configuration software
- Control guard

Electrical connection



ODSL 8

Specifications

Optical data

Measurement range 1) 25 ... 45mm Resolution 0.01 mm Light source laser

650nm (visible red_light) Wavelength divergent, 1x6mm² at 45mm Light spot Laser warning notice see remarks

Error limits (relative to measurement distance)

Absolute measurement accuracy 1) Repeatability 2) 0.5% b/w detection thresh. (6 ... 90% rem.) ≤ 0.5%

Timing

Measurement time 2 ... 5ms Response time Delay before start-up ≤ 15ms ≤ 300ms

Electrical data

10 ... 30 VDC (incl. residual ripple) Operating voltage U_B

Residual ripple \leq 15% of U_B

Open-circuit current < 50 mA

Switching output PNP transistor, high-active

Signal voltage high/low Digital output RS 232 ≥ (U_B-2 V)/≤ 2V 9600 Baud

RS 485 Transmission protocol 3) 9600 Baud, no termination 2 byte transmission, continuous data flow

Indicators

LED green continuous light ready

flashing teaching procedure

no voltage

Yellow LED object inside teach-in measurement distance continuous light

flashing

teaching procedure object outside teach-in measurement distance

Mechanical data

Housing metal Optics cover Weight

glass 70g M12 connector, 8-pin, turning Connection type

Environmental data

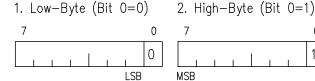
Ambient temp. (operation/storage) Protective circuit 4) -20°C ... +50°C/-40°C ... +70°C 1, 2, 3

VDE safety class 5) II, all-insulated IP 67, IP 69K 7) Protection class 6) 2 (acc. to EN 60825-1) IEC 60947-5-2 Laser class

Standards applied

- Luminosity coefficient 6% ... 90%, over the entire temperature range, measurement object ≥ 50x50mm²
 Same object, identical environmental conditions, measurement object ≥ 50x50mm²
- 2byte transmission protocol
- 1=transient protection, 2=polarity reversal protection, 3=short circuit protection for all outputs
- Rating voltage 250 VAC
- In stop position of the turning connector (turning connector locked)
- IP 69K test acc. to DIN 40050 part 9 simulated, high pressure cleaning conditions without the use of additives, acids and bases are not part of the test

Measurement value = 14 Bit



Order guide

Designation

0

1

With M12 connector ODSL 8/D4-45-S12 501 01884

Tables

Diagrams

Remarks

- Configuration via PC
 - Connect the device to voltage and simultaneously apply +24VDC to teach-in (PIN 5)
 - Connect RS 232 directly to the PC
 - Start ODS 96 configuration software password "ODS_96"
- Measurement time depends on the reflectivity of the measurement object and on the measurement mode.
- Teaching procedure:

Position measured object at desired measurement distance. Connect teach input to $+U_B$ for $\geq 2s$. Reconnect teach input to GND, switching output is programmed.

Approved purpose:

The ODSL 8 laser distance sensors are optical electronic sensors for the optical, contactless measurement of distance to objects.

LASER LIGHT DO NOT STARE INTO	REAM
Maximum Output:	1.2mW
Pulse duration:	
	4ms 650nm
Wavelength:	
CLASS 2 LASER PRO IEC 60825-1:1993+A	DDUCI
Complies with 21 CFR	1040 10